Pareto Optimal Search Based Refactoring at the Design Level

Mark Harman, Laurence Tratt Department of Computer Science King's College London Strand, London, WC2R 2LS mark.harman@kcl.ac.uk, laurie@tratt.net

ABSTRACT

Refactoring aims to improve the quality of a software systems' structure, which tends to degrade as the system evolves. While manually determining useful refactorings can be challenging, search based techniques can automatically discover useful refactorings. Current search based refactoring approaches require metrics to be combined in a complex fashion, and produce a single sequence of refactorings. In this paper we show how Pareto optimality can improve search based refactoring, making the combination of metrics easier, and aiding the presentation of multiple sequences of optimal refactorings to users.

Categories and Subject Descriptors

D.2.7 [Software Engineering]: Software—Restructuring, reverse engineering, and reengineering

General Terms

Experimentation

Keywords

Search based, software engineering, refactoring, Pareto optimality

1. INTRODUCTION

Software systems are subject to continual change and as they evolve to reflect new requirements, their internal structure tends to degrade. The cumulative effect of such changes can lead to systems that are unreliable, difficult to reason about, and unreceptive to further change. Refactorings aim to reverse this decline in software quality by applying a series of small, behaviour-preserving transformations, each of which improves a certain aspect of the system [8]. Standard examples of refactorings are: moving a method from one

GECCO'07, July 7–11, 2007, London, England, United Kingdom. Copyright 2007 ACM 978-1-59593-697-4/07/0007 ...\$5.00. class, to another to better reflect that methods use; inserting a class into the inheritance hierarchy to capture common properties of subclasses.

Currently refactorings have to be determined and applied by hand. While some useful refactorings can be easily identified, often it is difficult to determine those refactorings that would improve a system's structure. Unfortunately many seemingly useful refactorings, whilst improving one aspect of a system, make another aspect worse. This problem is particularly acute for large systems, or for systems with which the would-be refactorer is unfamiliar. Therefore it has been proposed to view refactoring as a search based technique, where an automated system can discover useful refactorings [15]. This can be achieved by determining an appropriate metric that measures the overall quality of the system and using it as a fitness function [10]. Useful refactorings are those which improve the metric.

There are three problems with this approach. First how to determine which are the useful metric(s) for a given system. Second finding how best to combine multiple metrics [15]. Third is that while each run of the search generates a single sequence of refactorings, the user is given no guidance as to which sequence may be best for their given system, beyond their relative fitness values.

In this paper we show how the concept of Pareto optimality can be applied to search based refactoring. Multiple runs of our search based refactoring system lead to the production of a Pareto front, the values of which represent Pareto optimal sequences of refactorings. Intuitively, each value on the front maximises the multiple metrics used to determine the refactorings. Users can therefore choose a value on the front that represents the trade-off between metrics most appropriate to them, in the knowledge that it is Pareto optimal. We also show how the production of a Pareto front lessens the need for complex combinations of metrics, since differing fitness functions contribute different Pareto optimal values to the front.

Through results obtained from 3 case studies on large realworld systems, the primary contributions of this paper are as follows: we show how Pareto optimality allows users to pick from different optimal sequences of refactorings, according to their preferences; we show that Pareto optimality applies equally to sub-sequences of refactorings, allowing users to pick refactoring sequences based on the resources available to implement those refactorings; we show how Pareto optimality can be used to compare different fitness functions, and to combine results from different fitness functions.

Permission to make digital or hard copies of all or part of this work for personal or classroom use is granted without fee provided that copies are not made or distributed for profit or commercial advantage and that copies bear this notice and the full citation on the first page. To copy otherwise, to republish, to post on servers or to redistribute to lists, requires prior specific permission and/or a fee.

The rest of this paper is structured as follows. In section 2 we describe previous work on search based software transformation, categorising existing approaches as either 'direct' or 'indirect' in their approach. We then describe the problems with existing approaches and outline the research questions we wish to address. In section 3 we then detail the approach we take to search based refactoring, including the indirect search based refactoring, including on sub-sets of data, and how many runs of our search based system it takes to build up a good set of Pareto optimal values. Finally in section 7 we show how Pareto optimality allows us to show that some fitness functions subsume others, and how it can combine the results of non-subsuming fitness functions.

2. BACKGROUND

2.1 Search based refactoring and transformation

Program refactoring is closely related to source–to–source program transformation, since both are concerned with altering the concrete representation of the program, while preserving its semantics. In both cases, the program is restructured in order to improve some property of the way in which the program expresses the computation it denotes. Several authors have previously considered the problem of automating the process of transforming or refactoring a program, using Search Based Software Engineering. There are two broad approaches considered in the literature. To distinguish between them in this paper, we call them the 'direct' and 'indirect' approach.

2.1.1 Direct Approach

In the direct approach, the program is directly optimized. That is, the possible variants of the program form the search space of the problem. Using this approach the transformation/refactoring steps are applied directly to the program, denoting moves from the current program to a near neighbour in the search space. This approach is best suited to a local search, because semantic preservation can only be ensured by applying a valid transformation to the individual. Therefore, with one exception, all work that has adopted this approach, has used local search techniques, such as hill climbing and simulated annealing.

The single exception is Ryan [17], who used Genetic Programming (GP) to automate parallelization for supercomputers. GP evolves versions of the program that do not necessarily preserve the semantics of the original, because GP crossover and mutation operations may (either subtlely or radically) alter the behaviour of the original program. This means that it is possible that Ryan's approach will produce a version of the program that increases paralellizability, but that is not faithful to the semantics of the original. To address this problem of semantic compliance, Ryan used a set of test cases to measure how close the GP-evolved solution was to the original. This formed a part of the fitness assessment for the GP.

However, the problem remains that subtle changes in semantics might mean that the program merely *appears* to be faithful to the semantics of the original, according to the selected set of test cases. For refactoring, this is unacceptable, as the refactored (i.e. transformed) version of the program must be *guaranteed* to preserve the semantics of the original.

Apart from Ryan's work on GP for parallelization, other work on the direct approach has avoided the use of GAs because of the problem of ensuring correctness when the cross over operator is applied. The parallelization problem was also addressed by Williams [21] using the direct approach with local search techniques. More recently, O'Keefe and O'Cinnéide [15] have applied the direct approach to the problem of refactoring. They use a collection of 12 metrics to measure the improvements achieved when methods are moved between classes. These 12 lower–level metrics are combined using various weightings to assess more subjective and higher level indirect metrics such as 'flexibility' and 'understandability'. The weightings represent the various degrees to which the authors believe that these 12 metrics contribute to the higher level concepts indirectly measured.

2.1.2 Indirect Approach

In the indirect approach, the program is indirectly optimized, via the optimization of the sequence of transformations to apply to the program. In this approach the program is optimized by a sequence of transformations and it is the set of possible sequences of transformations that form the search space. Fitness is computed by applying the sequence of transformations to the program in question and measuring the improvement in the metrics of interest. In this way, the goal remains the refactoring/transformation of the program, but the optimization is performed on the transformation sequence and fitness is computed indirectly, by applying the transformation sequence to the program.

In the indirect approach, it is possible to apply global search techniques (such as genetic algorithms) because the sequence of transformations can be subjected to arbitrary crossover and mutation operations. The result would be an arbitrarily changed sequence of transformations. However, since all transformations are meaning preserving, all such changes to the sequence are also guaranteed to be meaning preserving.

The first authors to use search in this way were Cooper et al. [5], who used biased random sampling to search a space of high level, whole-program, transformations for compiler optimization. The order of application of optimization steps plays a crucial role in the quality of the results and so the search problem is to identify the optimal application order. Cooper et al. compare the results of their experiments with those obtained using a fixed set of optimizations in a predetermined order, showing that search can find better orders of application. Some whole program transformations may enable others and this is highly program-dependent. Therefore, no single ordering of whole program of transformations will suit all programs.

Williams [21] also used a genetic algorithm to find sequences of whole-method transformations in order to optimize method paralellizability. Williams compared the direct and indirect approaches to the parallelization problem, when applied to small laboratory example programs, reporting that the direct approach outperformed the indirect approach. Nisbet [14] also used a GA to find program restructuring transformations for FORTRAN programs to execute on parallel architectures.

Fatiregun et al. [6, 7] showed how search based transformations could be used to reduce code size and construct amorphous program slices. Their approach also followed the indirect approach, treating the sequence of transformations to be applied as the individual to be optimized, allowing them to explore the relative value of greedy, GA, hill climbing and random algorithms. However, their transformation steps were smaller atomic level transformations than the transformation tactics used by Williams and Nisbet, or the transformation strategies used by Cooper et al. Also, for Fatiregun et al., the goal was to reduce program size rather than to improve performance.

Seng et al. [18] propose an indirect search based technique, using a GA over sets of refactorings. In contrast to [15], the multiple weighted metrics they combine into a single fitness function are based on well-known measures of coupling between program components.

The indirect approach is an example of a search based sequencing problem. Other related sequencing and prioritization problems have also been attacked using Search Based Software Engineering, for example sequencing of requirements implementations [2, 9, 11], sequencing of work packages in project planning [1] and sequencing of test cases for regression test case prioritization [12, 13, 16, 20].

In all of these problems, it is the sequence that is the final result of the optimization process. By contrast, in search based transformation/refactoring the final result is the program obtained by applying the sequence of transformations to the original program, making this a very different kind of sequencing problem.

2.2 Problem Statement

In both the direct and indirect approach, previous work has considered the search based transformation and refactoring problems as single objective search problems. Where multiple metrics have been collected, for example, in the approach to refactoring due to O'Keefe and O'Cinneide [15], the 12 directly computed source code metrics are combined, using weights, into a single objective fitness function. Weighting is a well-established approach to solving multiple objective problems, but it can suffer from several problems when the choice of weight coefficients is unclear and when the various metric values are not independent, as is the case with search based refactoring. This makes determining the relative quality of the fitness function difficult.

Furthermore, for some tasks, one may wish to add new metrics into the fitness function (or remove certain metrics) to get best use from the system; this is currently an extremely daunting task. A second issue is that multiple runs of a search based refactoring system may return different results. However, the user is given no guidance as to which sequence of transformations may be best, beyond their relative fitness values; on their own these do not always give a complete picture.

2.3 Research problems

In this paper we seek to address the following research problems:

- 1. How to allow users to differentiate between the results returned by multiple runs of a search based refactoring system.
- 2. Whether it is possible to reduce the reliance of search based refactoring on exceptionally well-crafted fitness

functions, requiring complex combinations of metrics using differential weightings.

3. How search based refactoring may take into account the level to which users wish to refactor. For example, users may only have limited resources available to implement refactorings.

3. APPROACH

We have built a general search based system in the Converge language [19] which reads in arbitrary Java systems, performs search based refactorings upon them, and returns a sequence of refactorings as its output. As a system is read in, it is converted into a UML-like design model where low-level details in method bodies are largely ignored. The system is capable of handling the full Java 1.5 language and can be configured to express a wide variety of transformations, refactorings, and metrics.

3.1 CBO

In the interests of brevity, we consider two metrics which measure the quality of a system. The first of those is the Coupling Between Objects (CBO) metric from Briand et. al.'s catalogue of metrics [3]; we define a second metric SDMPC in section 5. CBO measures the coupling between classes in a system and is formally defined thus:

$$CBO(c) = |\{d \in C - \{c\}|uses(c, d) \lor uses(d, c)\}|$$

where C is the set of all classes in the system and uses(x, y) is a predicate that is true if there is a relationship between the two classes x and y e.g. an attribute or local variable of type y in x. As this suggests, although our system refactors at the design level, we record relationships between classes that occur within method bodies. In order to calculate the total CBO of an entire system we sum the CBO of each class:

$$CBO(C) = \sum_{d \in C} CBO(d)$$

Since it is considered to be desirable to have systems with lower degrees of coupling, it is desirable to minimise the CBO value of any given system.

3.2 Refactorings

Following Seng et. al. [18] we consider only the move method refactoring, also reusing the following simple heuristic optimisations of the search:

- Each method can be moved a maximum of once.
- Do not move a method if it would cause the resulting system to not compile (e.g. do not move a method from a non-abstract class if it overrides a method in an abstract superclass).
- Only move a method to a class it already has a relationship with.

A move method refactoring records three pieces of information: the class c the method is being moved from, the specific method m in c, and the class d that the method is being moved to.

3.3 Systems under analysis

In this paper we report the results of experiments on the following three systems:

JHotDraw v5.3 A GUI-based drawing application.

Maven v2.04 A system building tool similar in spirit to make.

XOM v1.1 An XML API.

All three systems are non-trivial real world systems, in the region of 20,000 to 40,000 lines of code. JHotDraw was chosen because it has been used in a previous search based refactoring system [18] and is often considered an example of good design. Maven and XML represent very different styles of applications, and have very different styles of system design, than JHotDraw.

3.4 Determining search based refactorings

Our search based approach is indirect in nature because it optimizes a sequence of refactorings. The search algorithm itself is a non-deterministic, non-exhaustive hill climbing approach. In order to determine refactorings, we start with an unadulterated system and record the system's fitness value. We then choose a random move method refactoring and apply the refactoring to the system. The fitness value of the updated system is then calculated. If the new fitness value is worse than the previous value, we discard the refactoring and try another. If the new fitness value is better than the previous, we add the refactoring to our current sequence of refactorings, and apply the refactoring to the current system to form the base for the next iteration.

During each iteration a large number of possible refactorings can be tried; therefore we set a cut off point for checking neighbours before concluding that we have reached a local maximum. Our default cut-off point is to check 500 neighbours.

A high-level view of our search algorithm is as follows (where S is the input system and ff is the fitness function):

```
refactorings \leftarrow []
last_fitness \leftarrow ff(S, [])
repeat
  for i = 0 to cutoff-point do
     new\_refactoring \leftarrow pick a random refactoring
     new_fitness \leftarrow ff(S, refactorings + new_refactoring)
     if new_fitness better than last_fitness then
        refactorings \leftarrow refactorings + new\_refactoring
        last_fitness \leftarrow new_fitness
        break
     end if
  end for
  if i = \text{cutoff-point then}
     break
  end if
until true
```

The end result of our search is a sequence of refactorings and a list of the before and after values of the various metrics involved in the search. Note that the ordering of refactorings is important since some refactorings may only improve the fitness function after other refactorings have been performed.

4. USING A SINGLE METRIC AS A FITNESS FUNCTION

As a simple first experiment, we use the CBO metric as the sole part of a fitness function to determine refactorings. Using the XOM system as an example, its initial CBO value is 351. A representative run of our search based refactoring approach finds 68 move method refactorings such as:

Move makeProcessingInstruction from NodeFactory to Nodes Move copy from FastReproducer to DocType Move insertChild from NodeFactory to Element

The chain of refactorings found by the search reduces the CBO value to 272. In practical terms this seeming improvement is misleading since the improvement in CBO is at the expense of other desirable aspects of the system. As an example, Figure 1 shows that, when the search is guided solely by CBO, the refactored system has emptied several classes of methods, while leading to the creation of a so-called 'god class' i.e. a class with an undesirably large number of methods in it [4].

In common with many APIs, XOM has a large number of small methods which appear to be good candidates for refactorings, so it is not surprising that XOM suffers from this effect. Using this single metric, the same effect, albeit less extreme, is also clearly observable on Maven; the effect on JHotDraw is relatively small. As this shows, a metric which can severely distort many of its inputs is likely to be of very limited use in practise.

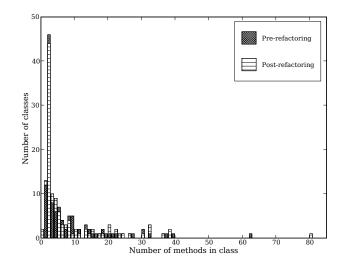


Figure 1: Method distribution in XOM before and after search based refactoring using the CBO metric as the fitness function. The refactored system has been achieved in large part by placing methods into one single 'god' class.

5. COMBINING METRICS

Using a single metric to guide search based refactoring has an obvious problems: optimizing only one aspect of the system can make other important measures of quality unacceptably worse. Therefore it is common to combine more than one metric when designing an appropriate fitness function, with the intuitive idea that the combination of metrics should prevent any one metric being unduly favoured. In the case of the previous example, statistical theory provides a simple 'counter metric' to CBO's tendency to bloat a small number of classes with large numbers of methods. The second metric we use is the standard deviation of methods per class in the system which we write as SDMPC(C) (note that the number of methods in the system stays constant no matter how many move method refactorings we use).

We now confront an immediate problem: how should we combine these two metrics into one fitness function? Initial candidates include CBO(C) * SDMPC(C) or CBO(C) +SDMPC(C), possibly with weightings attached to the individual metrics. Previous search based refactoring approaches [15, 18] combine metrics together in often complex fashions, and with the choice of weightings for various metrics often unclear. In similar fashion we initially arbitrarily define our new fitness function to be CBO(C) * SDMPC(C).

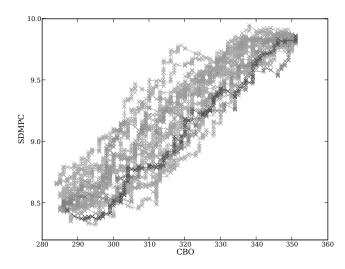


Figure 2: 20 runs of the search based refactoring using the CBO(C) * SDMPC(C) fitness function where each run is in increasingly darker shades of grey. Lower values are favoured for both axes. The search started in the top-right corner of the graph.

Armed with this new fitness function, we run our search based refactoring system again. Figure 2 shows the output from running the system 20 times on XOM; each run takes approximately 3 minutes on an AMD 4200+ desktop PC. As expected, the new fitness function improves the CBO value of the refactored system while also improving the SDMPC of the system. However Figure 2 is more notable for two things that it does not tell the user. First which is the 'best' of the 20 sequences of refactorings discovered? Second is this a good fitness function? We tackle both questions in subsequent sections.

6. PARETO OPTIMALITY

In this section we show how the concept of Pareto optimality naturally applies to search based refactoring. In order to do that, we first define the concept of Pareto optimality and a Pareto front.

6.1 Definition

In economics the concept a Pareto optimal value is effectively a tuple of various metrics that can be made better or worse. A value is Pareto optimal if moving from it to any other value makes one of its constituent metrics worse; it is said to be a value which is not dominated by any other value. For any given set of values there will be one or more Pareto optimal values. The sub-set of values that are all Pareto optimal is termed the Pareto front of the set.

In the context of search based systems, one additional concept is important. In theory, for a search based system there is a 'true' Pareto front — that is, the front from which no other combinations of refactorings can produce any more Pareto optimal values. We assume that production of this 'true' front is impossible analytically, and impractical through exhaustive search. Therefore, the front of Pareto optimal values we can create after any given number of runs is considered to be an approximation to the 'true' front. Further runs of the system may improve the front approximation (note that improvements may only improve part of the front, leaving the rest of the front at its previous value).

However, we do not necessarily expect our approximation to ever reach the 'true' front, and indeed we are unlikely to be able to tell if this has happened, since we can not, in general, determine in advance if further runs of the system might improve the front further. Consequently, in the rest of this paper, we assume that any given Pareto front is an approximation of the 'true' Pareto front, since this is the reality of Pareto fronts in search based systems.

6.2 Creating a Pareto front

Figure 2 showed the result of running the search based system on XOM 20 times. However there is no obvious way to determine which is the 'best' value(s) from the resulting data. Since, in this case, lower values are better for both axes, intuitively one might expect that the value in the 'bottom left' would be the best possible value — however there are several values that one could argue are the 'real bottom left'.

Figure 3 shows the Pareto front calculated from Figure 2, with the front in the bottom left of the graph. The user can thus select one of the values on the front knowing that, from the existing runs, they are guaranteed to be picking one of the Pareto optimal points.

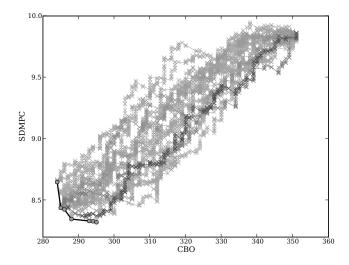


Figure 3: The XOM refactoring Pareto front from Figure 2.

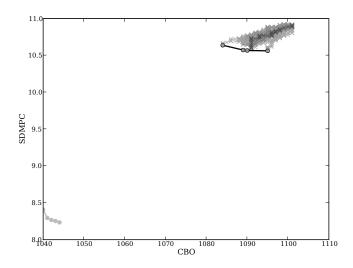


Figure 4: The Pareto front created by 20 runs on JHotDraw when limited to at most 50 refactorings. For comparison the front of the complete search, which involves several times as many transformations, is shown in light grey.

All the points on a Pareto front are, in isolation, considered equivalently good. In such cases, it might be that the user may prefer some of the Pareto optimal points over others. For example users who are more interested in achieving a low CBO than they are in a low SDMPC may pick a point on the left of the front.

Often one finds that the user has further criteria which may narrow down which of the Pareto optimal values is most suitable. In our case, an important additional criterion is the number of refactorings required to reach a given point on the Pareto front: often a developer would prefer to perform as few refactorings as possible to achieve an improved system. In Figure 3 for example, points on the front range from 211 to 231 refactorings.

6.3 Pareto fronts of data sub-sets

For search based refactoring, the additional criteria of the number of refactorings that a developer would need to make is more important in practice than we have hitherto given credit. Because of the simplistic metrics we have used to guide our search, large numbers of refactorings are generated. For example, for JHotDraw our search will typically suggest over 350 refactorings. While more complex combinations of metrics would reduce this number significantly (see [18]), for large systems it is still likely to be the case that developers may not have sufficient resources available to make all suggested refactorings.

The concept of a Pareto front makes as much sense with subsets of data as it does for complete sets. Thus we can allow developers to determine how many resources they are prepared to make available for refactoring, and to generate a Pareto front that respects that limit. Figure 4 shows the Pareto front resulting from restricting the search based refactoring of JHotDraw to the first 50 refactorings; for comparison the Pareto front for the full search (which requires over 350 refactorings) is shown in the far bottom left.

As Figure 4 partly suggests, the number of points on, and

general shape of, the Pareto front for the sub-setted data can, and generally will be, different than that of the front for the full set of data. Although we do not show it here, due to space limitations, we have found that one can get surprisingly different shaped fronts for different sub-sets of the refactorings.

6.4 Evolution of the Pareto front approximation

Up until this point the various visualizations of the refactoring system we have shown have used 20 runs worth of data. Part of the reason for choosing this figure is that it is the point at which the visualizations used thus far remain reasonably uncluttered. However, while it is intuitively clear that the more runs one makes, the better Pareto front approximation will become, it is very important to know how many runs a search based refactoring system will need to achieve a reasonable approximation.

Figure 5 shows how the Pareto front approximation evolves for the Maven system. It depicts the Pareto front approximation at each multiple of 20 runs (though iterations which do not change the front are not shown). Since many iterations evolve only part of the front, most iterations share some points in common with previous iterations.

The first thing we observe is that the very first run of the search system creates a front with 3 points in it: depending on the fitness function, it is possible for a run of the search system to generate multiple points on the front approximation.

Our next observation relies on the fact that the visualization captures not only the evolution of the Pareto front approximation, but also only shows the first run to have discovered any given point on the front (i.e. if both run Mand run N, where N > M, have point (x, y) then the graph shows run M as being the source of that point). While the front of the first run gives us little real indication of the front achieved after 200 runs, we can see that by run 20 the Pareto front has already evolved into a reasonable approximation to the front achieved after 200 runs. Indeed, only runs 100 and 140 (and, to a lesser extent 60 and 180) make further significant updates to the front approximation.

As Figure 5 shows, while longer runs of the search system create better front approximations, one gets good results after relatively few runs. For very large software systems, where running the search system may be quite slow, this is an important result as it allows developers to get reasonable quality answers quickly. Furthermore since our search based approach is an anytime algorithm, developers are free to execute extra runs of the system if they feel they have not yet achieved points of sufficient quality on the front approximation.

7. MULTIPLE FITNESS FUNCTIONS AND PARETO OPTIMALITY

Pareto optimality allows us to determine whether one fitness function is subsumed by another: broadly speaking, if fitness function f produces data which, when merged with the data produced from function f', contributes no points to the Pareto front then we say that f is subsumed by f'. While theoretically one needs to test all possible inputs to f to confirm this, one need only find one counter-example to show non-subsumption.

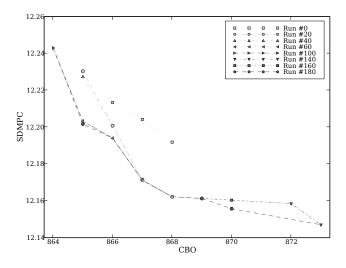


Figure 5: This shows the Pareto front approximation for Maven after each multiple of 20 runs (iterations which do not evolve the front approximation are not shown). When parts of a front approximation are shared with previous iterations, the first iteration which discovered a point is indicated.

Earlier we noted that two of the more obvious ways to combine the CBO and SDMPC metrics into a fitness function are CBO(C)*SDMPC(C) and CBO(C)+SDMPC(C). Thus far in this paper we have used the former of these two fitness functions to guide our search based refactoring system. Using the latter fitness function on any of the systems under examination in this paper, we quickly find that it is not subsumed by the former i.e. it produces distinct Pareto optimal values.

Although it may not be immediately apparent, Pareto optimality confers a benefit potentially more useful than simply determining whether one fitness function is subsumed by another. If two fitness functions generate different Pareto optimal points, then we can naturally combine the different points into a single front. As Figure 6 shows, for JHotDraw the two different fitness functions give the user extra, and indeed substantially different, Pareto optimal refactoring sequences to choose from.

As this shows, Pareto optimality has many benefits for search based refactoring. It lessens the need for 'perfect' fitness functions; indeed, different fitness functions can increase the diversity of Pareto optimal values presented to the user.

7.1 Fitness values as tuple

The more diverse the points on the Pareto front, the more choice the user of our search based refactoring system has. In this section we show one example of a non-traditional approach to a refactoring fitness function that can generate significantly different points on the Pareto front.

First we treat the fitness function not as a combined value of metrics, but as a tuple (CBO(C), SDMPC(C)) of the two individual metrics. A fitness value (a,b) is considered better than (x, y) iff $(a < x \land b <= y) \lor (b < y \land a <= x)$; intuitively this says that a fitness value is better than another provided it makes one metric better and the other metric no

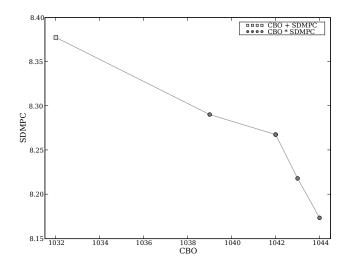


Figure 6: The Pareto front generated by 100 runs of the two fitness functions CBO(C) * SDMPC(C) and CBO(C) + SDMPC(C) on JHotDraw. Notice that both fitness functions contribute different point(s) on the front.

worse. As Figure 7 clearly shows, this technique leads to significantly different Pareto optimal points than the previous two metrics. The purpose of this example is not necessarily to show that this particular fitness function is useful, but rather to show that non-traditional fitness functions may yield useful Pareto optimal values.

8. FUTURE WORK

While we believe that this paper provides a solid foundation for using the Pareto optimality concept in search based refactoring, subsequent research could go in many different directions. The most obvious future direction is to extend our search based refactoring system to measure more complex metrics and to investigate how different combinations of metrics effect the results of the search, and we are currently working to this end.

We also believe that evaluating different metrics and fitness functions based on the notion of Pareto optimal value subsumption could prove very important for practical uses of search based refactoring. This will partly involve determining which metrics and fitness functions are subsumed by others and, for those that are not subsumed, those that provide the most diverse sets of Pareto optimal values.

We have performed some simple experiments which suggest that treating refactoring fitness values as tuples may prove more effective than the traditional coalesced fitness values, since one can express more complex and realistic constraints such as 'accept a refactoring if it makes metric M better but metric N no more than 1% worse than its previous value'. Future research may allow small numbers of metrics, when considered as part of a tuple, to provide equally convincing real-world refactorings as a larger number of coallesced metrics.

9. CONCLUSIONS

In this paper we first defined the concept of 'direct' and 'indirect' approaches to search based refactoring and dis-

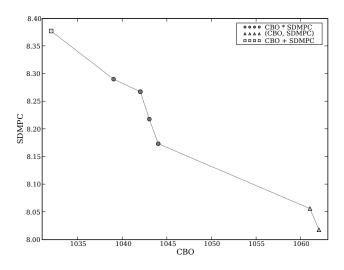


Figure 7: The Pareto front created by 100 runs each of 3 different fitness functions on JHotDraw.

cussed how existing search based refactoring approaches rely on complex fitness functions with weighted combinations of metrics. We then presented a general-purpose search based system running on several real-world open-source Java applications. By taking two simple metrics, we were able to show how the concept of Pareto optimality can be usefully applied to search based refactoring, and how it allows multiple fitness functions to present different Pareto optimal values to the user.

10. REFERENCES

- G. Antoniol, M. D. Penta, and M. Harman. Search-based techniques applied to optimization of project planning for a massive maintenance project. In 21st IEEE International Conference on Software Maintenance, pages 240–249, Los Alamitos, California, USA, 2005. IEEE Computer Society Press.
- [2] A. Bagnall, V. Rayward-Smith, and I. Whittley. The next release problem. *Information and Software Technology*, 43(14):883–890, Dec. 2001.
- [3] L. C. Briand, J. W. Daly, and J. Wüst. A unified framework for coupling measurement in object-oriented systems. *IEEE Trans. Software Eng.*, 25(1):91–121, 1999.
- [4] W. Brown, R. C. Malveau, H. McCormick, III, and T. Mowbray. Anti-patterns: Refactoring Software, Architecture and Projects in Crisis. Wiley, January 1998.
- [5] K. D. Cooper, P. J. Schielke, and D. Subramanian. Optimizing for reduced code space using genetic algorithms. In Proceedings of the ACM Sigplan 1999 Workshop on Languages, Compilers and Tools for Embedded Systems (LCTES'99), volume 34.7 of ACM Sigplan Notices, pages 1–9, NY, May 5 1999. ACM Press.
- [6] D. Fatiregun, M. Harman, and R. Hierons. Evolving transformation sequences using genetic algorithms. In 4th International Workshop on Source Code Analysis and Manipulation (SCAM 04), pages 65–74, Los

Alamitos, California, USA, Sept. 2004. IEEE Computer Society Press.

- [7] D. Fatiregun, M. Harman, and R. Hierons.
 Search-based amorphous slicing. In 12th International Working Conference on Reverse Engineering (WCRE 05), pages 3–12, Carnegie Mellon University, Pittsburgh, Pennsylvania, USA, Nov. 2005.
- [8] M. Fowler. Refactoring: Improving the Design of Existing Code. Addison Wesley, 1999.
- [9] D. Greer and G. Ruhe. Software release planning: an evolutionary and iterative approach. *Information & Software Technology*, 46(4):243–253, 2004.
- [10] M. Harman and J. Clark. Metrics are fitness functions too. Proc. International Symposium on METRICS, pages 58–69, 2004.
- [11] J. Karlsson, C. Wohlin, and B. Regnell. An evaluation of methods for priorizing software requirements. *Information and Software Technology*, 39:939–947, 1998.
- [12] Z. Li, M. Harman, and R. Hierons. Meta-heuristic search algorithms for regression test case prioritization. *IEEE Transactions on Software Engineering.* To appear.
- [13] Nashat Mansour, Rami Bahsoon and G. Baradhi. Empirical comparison of regression test selection algorithms. Systems and Software, 57(1):79–90, 2001.
- [14] A. Nisbet. GAPS: A compiler framework for genetic algorithm (GA) optimised parallelisation. In P. M. A. Sloot, M. Bubak, and L. O. Hertzberger, editors, *High-Performance Computing and Networking*, *International Conference and Exhibition, HPCN Europe 1998, Amsterdam, The Netherlands, April* 21-23, 1998, Proceedings, volume LNCS 1401, pages 987–989. Springer, 1998.
- [15] M. O'Keeffe and M. Ó. Cinnéide. Search-based software maintenance. In Proc. Software Maintenance and Reengineering, March 2006.
- [16] G. Rothermel, R. Untch, C. Chu, and M. J. Harrold. Prioritizing test cases for regression testing. *IEEE Transactions on Software Engineering*, 27(10):929–948, Oct. 2001.
- [17] C. Ryan. Automatic re-engineering of software using genetic programming. Kluwer Academic Publishers, 2000.
- [18] O. Seng, J. Stammel, and D. Burkhart. Search-based determination of refactorings for improving the class structure of object-oriented systems. In *Proc. Genetic* and Evolutionary Computation, 2006.
- [19] L. Tratt. Converge Reference Manual, September 2004. http://www.convergepl.org/documentation/refmanual/ Accessed Jan 3 2006.
- [20] K. R. Walcott, M. L. Soffa, G. M. Kapfhammer, and R. S. Roos. Time aware test suite prioritization. In *International Symposium on Software Testing and Analysis (ISSTA 06)*, pages 1 – 12, Portland, Maine, USA., 2006. ACM Press.
- [21] K. P. Williams. Evolutionary Algorithms for Automatic Parallelization. PhD thesis, University of Reading, UK, Sept. 1998.